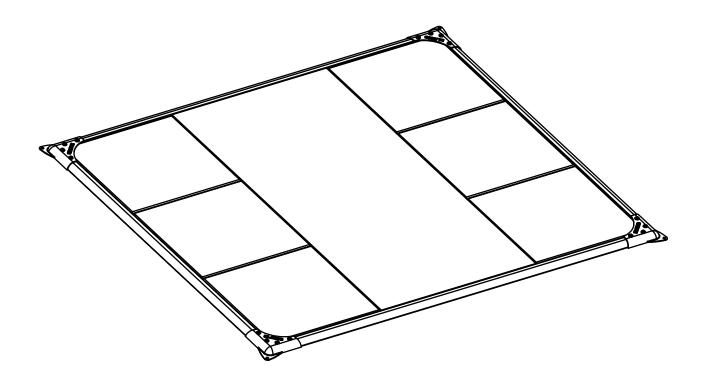
# ELEIKO PERFORMANCE PLATFORM GRAY

Art.nr 3085276







#### READ BEFORE INSTALLATION AND USE

#### **CAUTION**

The equipment must be installed and used in a place whose access and supervision are specifically controlled by the owner.

Be sure to install the equipment on a stable base and properly level the equipment. ELEIKO recommends that all equipment is secured to floor.

#### SAFETY INSTRUCTIONS

It is the responibility of the purchaser of ELEIKO products to instruct all users and supervising personnel on proper usage of the equipment.

- **1.** All included warnings (labels) and instructions **MUST** be read before the use of any ELEIKO-equipment. Use each equipment as it is intended for.
- **2.** A user **MUST** get a medical examination and proper instructions before the use of any ELEIKO-equipment.
- **3. DO NOT** let anyone, under any cuircumstances, use equipment that appears to be damaged. Do not try to repair any equipment before consulting an ELEIKO technician.
- **4. DO NOT** replace the components of ELEIKO-equipment with other none ELEIKO-equipment (magnetic safety pin, frames, bars), do not improvise. If there are any doubts consult an ELEIKO representative prior to any intervention.
- **5. DO NOT** overload the equipment and **DO NOT** try to exceed personal strength levels.
- 6. Children under the age of 14 must be supervised by an adult.
- **7. DO NOT** remove any safety labels from the ELEIKO-equipment. ELEIKO is not responsible if a label is removed. Replace damaged labels immediately.
- **8.** The surface under the platform **MUST** be strong enough for the load from weight training.
- **9.** The surface under the platform **MUST** be flat and levelled.
- **10.** The platform area **MUST** be clear from objects and people when you do your work out.

#### PREVENTITIVE MAINTENANCE & INSPECTIONS

Regularly:

Clean the surfaces on frames and tubes from dust and dirt. Vaccum clean rubber tiles. Check that all bolts between parts and platform and floor are properly tightened, according to recommendations.

#### WARRANTY

All products manufactured by ELEIKO are warranted to the original purchaser to be free from defects in workmanship and / or materials under normal use or service as follows:

Tubings and corners: 3 years Wooden deck, rubber tiles: 1 year

Normal wear and tear does not fall under the warranty.

#### **ADDITIONAL INFORMATION**

This equipment is for indoor use only.

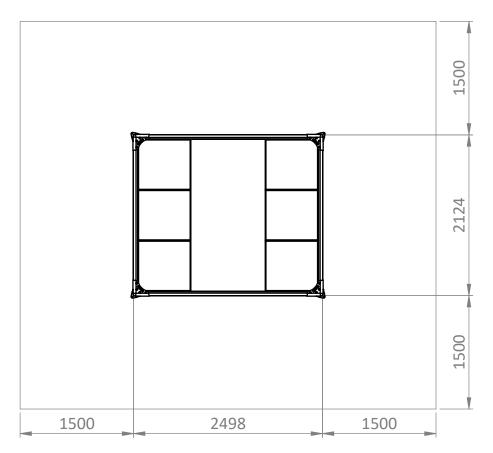


## **PRODUCT SPECIFICATIONS**

Platform for weightlifting training. For indoor use only.

Product weight	150 kg / 331 lbs
Dimensions (L x W x H)	2124x2498x30 mm 83.6x98.3x1.2 in

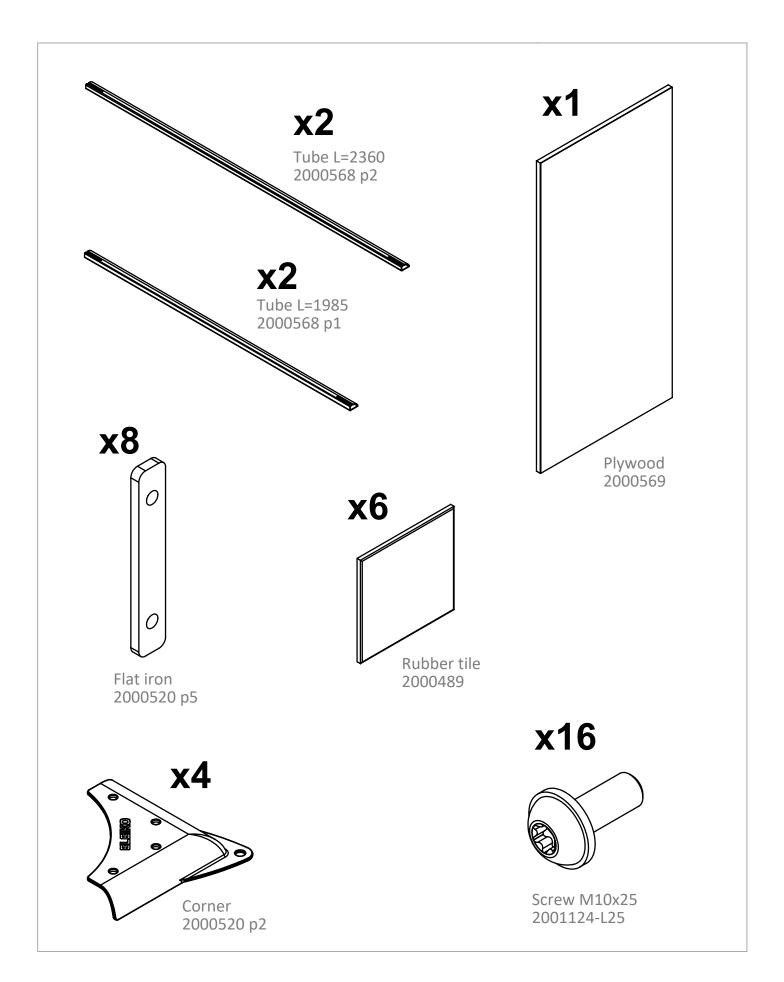
## **FOOTPRINT AREA**



Add sufficient clearance, not less than 1.5 m, on all sides.

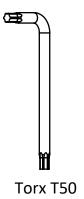


## **CONTENTS**





## **REQUIRED TOOLS**



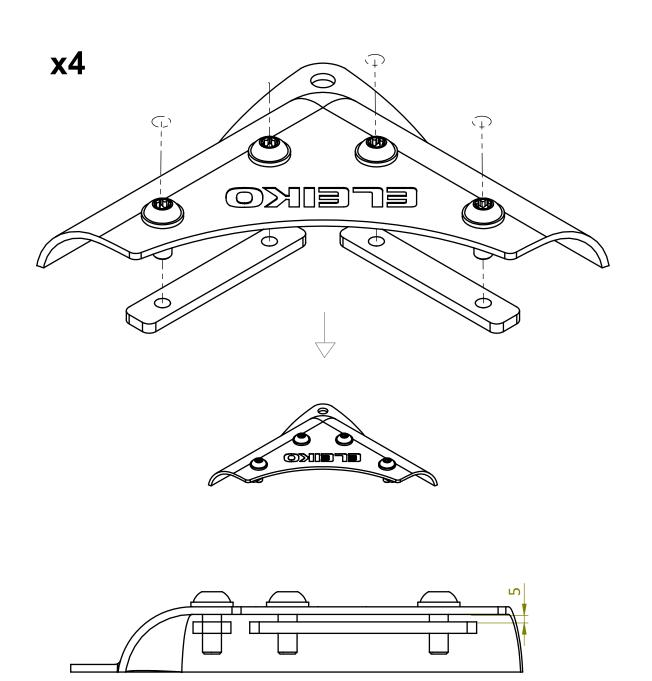
### **GENERAL**

The table below is general torque to use for different threads. Use these torques, if nothing else is set. Below numbers are for screw/nut of quality 8.8.

THREAD	TORQUE (Nm / ftlb) Quality 8.8
M10	47 / 34,7

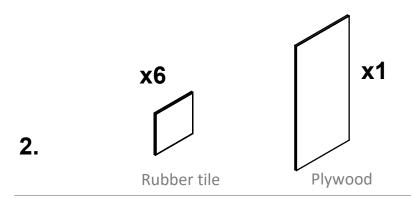


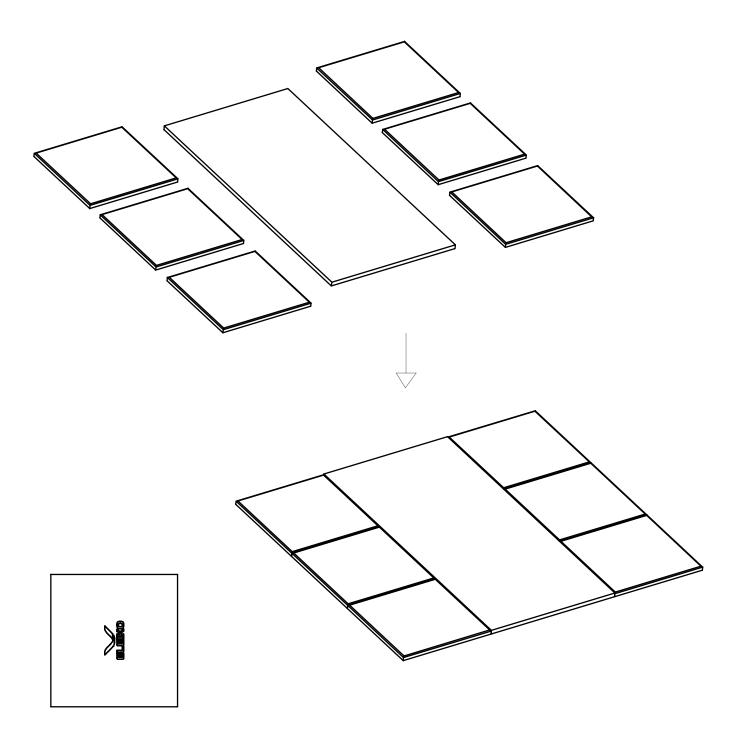
## **ASSEMBLY INSTRUCTIONS**



Loose screws!

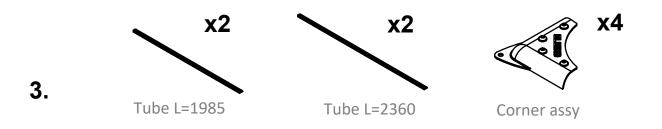


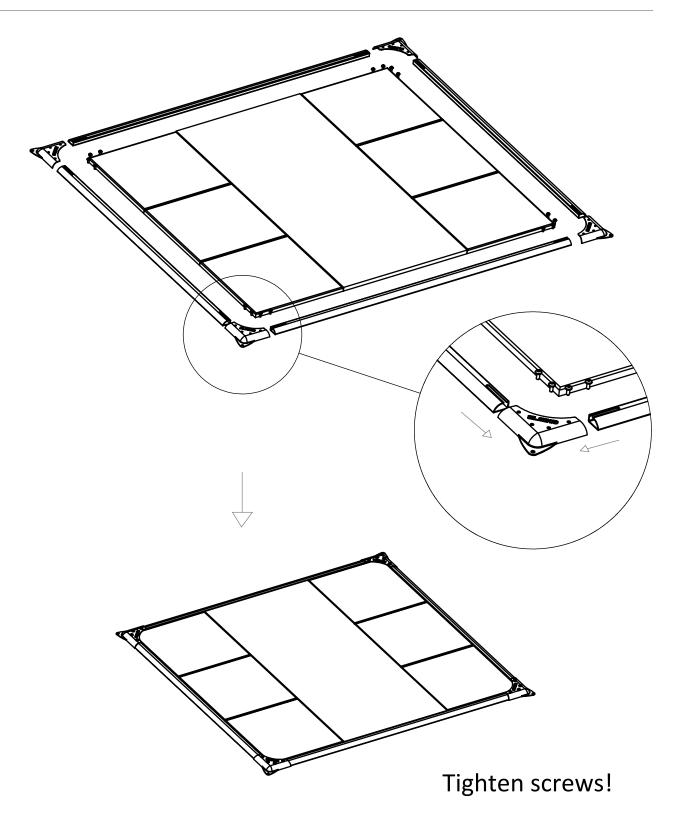




Locate rubber tiles with logo faced down and towards wooden deck.







## **ELEIKO**





